



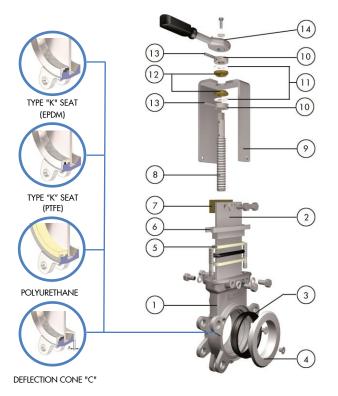
The KP model knife gate valve provides isolation of a level instrument transmitter from a storage tank. The installation of this valve allows the replacement of the transmitter or its maintenance without disrupting the process or draining the vessel

Product description:

- Uni-directional wafer type knife gate valve
- Size: DN 80
- Non rising stem
- Standard flange connection pipe side:
 DIN PN10 (EN 1092-2) and ANSI B16.5 (class 150)
 Tank side: see Main Dimensions
- Actuated by ratchet handle
- For EU Directives and other Certificates, please see the document:
 Directives and Certificates Compliance Knife Gate Valves Catalogues and Datasheets

Features:

- Wafer style cast stainless steel monoblock body with raised faces and internal cast in gate wedges and guides for tighter shut-off
- Full port design for grater flow capacity and minimal pressure drop
- Stainless steel gate polished both sides to avoid jamming and seat damage
- Standard EPDM seat, also available in other materials (PTFE,...) with cast stainless steel seat ring, easily replaceable, that mechanically locks the seal. Deflection cones available
- Long-life multiple graphite impreg. PTFE/aramid yarn combination with elastomeric core, EPDM O-ring, packing with easy access and adjusting gland follower. Wide range of materials available



STANDARD PARTS LIST

	Part	Material						
1	Body	CF8M (1.4408)						
2	Gate	AISI 316 (1.4404)						
3	Seat	EPDM						
4	"K" Ring	AISI 316 (1.4404)						
5	Packing	Dynapack + EPDM O-ring						
6	Gland Follower	CF8M (1.4408)						
7	Stem Nut	Brass						
8	Stem	Stainless Steel						
9	Yoke	AISI 304 (1.4301)						
10	Axial fixing bush	AISI 304 (1.4301)						
11	Friction washer	PET + solid lubricant						
12	Bushing	Bronze						
13	Spring Pin	AISI 420 (1.4021) (ISO 8752)						
14	Ratchet Handle	Carbon steel						
15	Bolts & Nuts	A2						

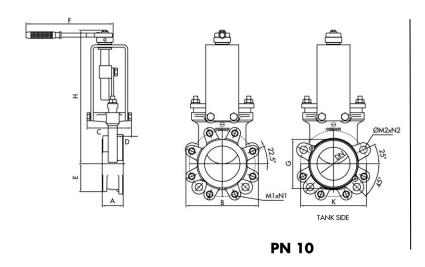
www.orbinox.com OBX Rev. 4 - 05/2021

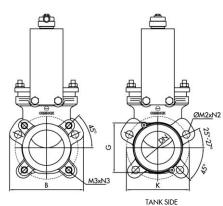




MAIN DIMENSIONS

													10	ANSI class 150		TANK SIDE		
	DN	Pressure	Α	В	С	D	E	F	G	Н	K	M1	N1	М3	N3	ØM2	N2	
PN10	80	10 bar	51	177	110	22	88	212	120	325	160	M16	8	-	-	18	4	
ANSI class 150	80	10 bar	51	180	110	22	74	212	120	325	152.4	-	-	5/8-11 UNC	4	18	4	





ANSI class 150

